VILLAGE OF COAL VALLEY REGULAR BOARD MEETING AGENDA WEDNESDAY, FEBRUARY 15, 2023 AT 6:00 P.M. COAL VALLEY VILLAGE HALL, 900 1ST STREET

- 1. Call to Order Village President Michael Bartels
- 2. This meeting will also be conducted by zoom without the requirement of a physically present quorum due to the disaster declaration issued by Governor Pritzker.

Join Zoom Meeting

https://us02web.zoom.us/j/86855077298?pwd=RlV1TmVSV29GVjE0cUxPME9KVHdXZz09

Meeting ID: 868 5507 7298

Passcode: 456611 One tap mobile

+13092053325,,86855077298#,,,,*456611# US

- 3. Roll Call/Establishment of Quorum-
- 4. Pledge of Allegiance
- 5. Reading and Approval of the Minutes for the Regular Board Meeting held February 1, 2023.
- 6. Public Presentation/Recognition and/or Public Comments.
- 7. Reports from the President and other Officers (on matters not otherwise appearing on the agenda).
 - A. President
 - B. Trustees
 - C. Police, Public Works & Administration
- *** NOTE: In each of the following items the board may VOTE to approve, deny or table ***
 - 8. Old Business:
 - A. Review the ABS proposal for a new server and server battery backup with ABS representative Mitch Bergeson.
 - 9. New Business:
 - A. Review, consideration and approval of the Treasurer's Report for January 2023.
 - B. Approval of the bills presented for payment.
 - 10. Executive Session to discuss Real Estate.
 - 11. Adjournment.

VILLAGE OF COAL VALLEY MINUTES OF THE REGULAR VILLAGE BOARD MEETING WEDNESDAY, FEBRUARY 1, 2023 AT 6:00 P.M. IN THE BOARD CHAMBERS OF VILLAGE HALL COAL VALLEY, ILLINOIS

1. <u>Call to Order.</u> The meeting was called to order at 6:00 p.m. by Mayor Bartels.

2. This meeting will also be conducted by zoom without the requirement of a physically present quorum due to the disaster declaration issued by Governor Pritzker.

Join Zoom Meeting

One tap mobile

https://us02web.zoom.us/j/89927303165?pwd=NFZuUnVBTVByS1Yxb0luMGVwSkFjQT09

Meeting ID: 899 2730 3165

Passcode: 330569 One tap mobile +13092053325

3. Roll Call./Establishment of a Quorum.

Present: Bartels, Argo, Mountain, Engstrom, Stickell, Hoyt, Rigg,

Absent:

Staff present at meeting: Penny Mullen-Administrator/Finance Director,

Clint Whitney-Police Chief, Ryan Hamerlinck-PW Superintendent and Deanna Hulliger-Village Clerk.

4. Pledge of Allegiance.

5. Reading and Approval of Minutes.

Trustee Stickell motioned to approve the minutes for the Executive Session and the Regular Board Meeting held January 18, 2023. A second was given by Trustee Rigg. Ayes 6, motion carried.

6. Public Presentation/ Recognition and/or Public Comments.

Jeff Norton, owner of The Rock Facility, is here this evening to get the Boards input on having The Rock host this year's Gilda's Club 5k run. The tentative date for the 2023 5k is Saturday, June 24, 2023 and would start at 8:00 a.m. and end around 11:00 a.m. The race would start and end at The Rock. Mr. Norton and the Board discussed items further and Chief Whitney was involved in blocking traffic and parking issues. The Board is fine with Mr. Norton moving forward hosting the Gilda's Club 5k run. Jeff Norton thanked the Board for their approval of the event.

- 7. Reports from the President and Other Officers (on matters not otherwise appearing on the agenda).
 - A. President- Mayor Bartels wanted to talk to the Board tonight about the 1st Street resurfacing block grant that the Village was awarded quite a while ago. We put this project off once we found out that to receive the grant money the Village would need to place a barrier between 1st Street and the sidewalks. Cost figures were reviewed. After a lengthy review the Board decided to move forward with some engineering costs on different options for the re-surfacing of 1st Street.
 - B. <u>Trustees-Trustee</u> Mountain mentioned there is a spot light for the Fire Department area on a utility pole that is super bright now and is directed towards Trustee Mountain's home. We will contact the Fire Department and find out what has changed with that light.

Trustee Rigg asked if our doors are ADA compliant. Ms. Mullen has tried to get an estimate on changing the doors to ADA regulatory doors and no one has been able to give a quote on the existing doors we have as there is not enough header room on the current doors to house the electronics needed for ADA operation.

C. Police, Public Works & Administration-Chief Whitney has nothing to report this evening.

Administrator Mullen reported on the following:

The bid notice for the Post Office Park will be published on February 3rd and February 10th. The bid documents can be found on our website if anyone would like to see them. Ms. Mullen informed the Board that alternate bids are being requested so we can explore the individual costs for pavilion, playground equipment, etc. Also, the edging around the green space has been removed from the bid to save on costs.

Ms. Mullen met with Ryan, Steve Moller, Goetz Concrete and Valley Meats to discuss the location of the nitrogen tank at Valley Meats. The placement site was agreed upon and Goetz Concrete has pulled the permit to set the foundation/pad for the tank and they should be starting on it this week. Once concrete has cured (30 days) they will set the nitrogen tank.

Trustee Mountain mentioned there is something wrong with the activation on the Route #150/W 3rd Street traffic light. It needs to be adjusted on the motion sensor or something of that nature.

At our last meeting the condition of the house on 1st Street at 2002 was talked of. Our attorney said we cannot declare it abandoned since the taxes are only 1 year delinquent and the utilities are not past due. Not sure where the current owner is living otherwise, we could issue violations to cover the property maintenance issues. Discussion was held. The Board questioned if the boat is parked there legally. That will be looked into.

Also, at last month's meeting the temperature of the server room was discussed and a thought of installing an A/C unit was a possible solution to keep the room cooler. With ventilation being an issue Doug's Heating and A/C was asked to come give us a quote on cooling the room properly. The estimate came back at \$6,495.00. The Board discussed the situation and thought that was a bit much to spend for cooling the server room. Other options were discussed and a portable unit will be looked into and have it possibly vent through the roof.

8. <u>Unfinished Business</u>

A. Tabled at last meeting, consideration and approval of a booster pump for Well #3.

Ms. Mullen checked with the Glenn, our water/sewer superintendent and his crew will install the pump but the electrical dis-connection of the old pump and re-connection of the new pump will need to be completed by an electrician. There is a quote in the agenda packet from Lakewood Electric of \$400.00 for this electrical work.

Trustee Hoyt motioned to approve the purchase of a new pump for Well #3 including the electrical work from Lakewood. Trustee Mountain offered a second to the motion. Roll Call: Ayes-Argo, Mountain, Engstrom, Stickell, Hoyt, Rigg. Ayes 6, motion carried.

9. New Business

A. Review, consideration and approval of a dump box, spreader and plow for Ford F550.

Ryan Hamerlinck is on tonight's zoom call for any questions. Ryan mentioned an add on option is to go with stainless steele for the end and sides of the dump body instead of the paint to match. Further discussion took place.

A motion was made by Trustee Hoyt to approve the purchase of a dump box, spreader and plow for the Ford F550. A second to the motion was given by Trustee Mountain. Roll Call: Ayes-Argo, Mountain, Engstrom, Stickell, Hoyt, Rigg. Ayes 6, motion carried.

B. Review, consideration and approval of electrical services installed to back of Welcome to Coal Valley signs for lighting the sign at night.

The Board discussed whether they wanted the other Welcome signs to have lights on them. Trustee Rigg asked if we ever received a payment from the sign that was damaged by a driver. Ms. Mullen stated the Village received \$150.00 for the damages.

Trustee Stickell made a motion to approve the electrical service installation on the Welcome to Coal Valley signs. Trustee Mountain made a second to the motion. Roll Call: Ayes-Argo, Mountain, Engstrom, Stickell, Hoyt, Rigg. Ayes 6, motion carried.

C. Review, consideration and approval of an agreement with IDOT for the Village portion of resurfacing Rt. #150 from Rt. #6 to E 3rd St (motorcycle road).

Mayor Bartels explained IDOT will re-surface the roadway from Rt. #150 at Rt. #6 heading Southeast to E 3rd/motorcycle road, 2.61 miles and they will be in charge of the entire project and the Village of Coal Valley will pay our percentage of the project cost.

A motion was made by Trustee Hoyt to approve the agreement with IDOT for the Village portion of re-surfacing Rt. #150 from Rt. #6 to E. 3rd St (motorcycle road). A second to the motion was given by Trustee Argo. Roll Call: Ayes-Argo, Mountain, Engstrom, Stickell, Hoyt, Rigg. Ayes 6, motion carried.

D. Review, consideration and approval of a new Server and Server battery backup.

Mayor Bartels requested Trustee Mountain lead the discussion on this agenda item. Trustee Mountain explained a host server process and a cloud-based process. It was discussed with Chief Whitney on his Police software items and what would be needed for all of that. The Chief would need to check with the organizations and find out what requirements are needed to operate our systems. Trustee Hoyt would like to explore the cloud-based option. Trustee Mountain would request that Mitch with ABS quote the Village a price for upgrading our current operating system to a 2022 system. The Board will research this item further and no action will be taken at this time.

E. Review, consideration and approval of two new desks and a storage unit for Admin. front office.

Trustee Rigg wonders why there are no local bids. Ms. Mullen visited All Makes and the brand they carry is HON and the prices reflect that. Trustee Rigg asked if there was anything wrong with the current desks. Ms. Mullen responded that the desks are looking worn and are over 20 years old. They will be recycled to the Police Department to exchange them out for their current desks that have been used since the Village Hall/Police Department was down by the Post Office. Chief Whitney concurred that the decks the officers are using are in bad shape. Further discussion took place.

Trustee Mountain motioned to approve the purchase of two new desks and a storage unit for Admin. front office. Trustee Stickell offered a second to the motion. Roll Call: Ayes-Argo, Mountain, Engstrom, Stickell, Hoyt, Rigg. Ayes 6, motion carried.

F. Review, consideration and approval of the Treasurer's Report for December 2022.

Trustee Mountain asked about the quarterly email comparison they received. In the water line item, there was no revenue amount listed. Ms. Mullen explained there was no need to add any more revenue as there was enough revenue to pay the expenses incurred. Ms. Mullen will locate that email and show Trustee Mountain what she is explaining.

Trustee Hoyt motioned to approve the Treasurer's Report for December 2022. A second to the motion was given by Trustee Argo. Roll Call: Ayes-Argo, Mountain, Engstrom, Stickell, Hoyt, Rigg. Ayes 6, motion carried.

G. Approval of the bills presented for payment,

Trustee Rigg asked about the Monster Sewing bill. We normally use Uniform Den for police of ficer products. Chief Whitney explained that it was for sewing patches on "used" shirts that were originally purchased through the City of Rock Island and Uniform Den does not work on these types of items.

A motion was given by Trustee Stickell to approve the bills presented tonight for payment. Trustee Argo offered a second to the motion. Roll Call-Ayes: Argo, Mountain, Engstrom, Stickell, Hoyt, Rigg. Ayes 6, motion carried.

10, Adjournment

A motion was made by Trustee Stickell to adjourn tonight's Board meeting. A second was given by Trustee Argo. Ayes 6, motion carried. Meeting adjourned at 6:58 pm.

Respectfully submitted,

Deanna Hulliger Village Clerk Village of Coal Valley

Survey Summary

Survey Description

Survey Location

E 7th St

GPS Coordinates

Survey Dates

Start

Stop

Friday, 9/23/2022 9:25 AM

Wednesday, 2/1/2023 8:49 AM

Posted Speed Limit

Traffic Zone

20 (mph)

Normal

Total Vehicle Count		38678	
Direction	Closing	Away	Combined
Vehicle Count	17609	21069	38678
Speed Limit	17003	20 (mp h)	30070
Vehicles Under the Speed Limit Count	10549	20 (mpn) 12597	23146
Vehicles Under the Speed Limit Percentage	59.91%	59.79%	59.84%
Vehicles Over the Speed Limit Count	22.2.7.0	_ F D & E N 115	
Vehicles Over the Speed Limit Count Vehicles Over the Speed Limit Percentage	7060	8472	15532
	40.09%	40.21%	40.16%
Excessive Speed Threshold		30 (mph)	
Vehicles Over the Excessive Speed Count	192	1098	1290
Vehicles Over the Excessive Speed Percentage	1.09%	5.21%	3.34%
Average Speed Over Limit	24.39 (mph)	25.42 (mph)	24.95 (mph)
Speed Profile			
Average Vehicle Speed	19.21 (m p h)	19.43 (mph)	19.33 (mph)
Minimum Vehicle Speed	2 (mph)	2 (mph)	2 (mph)
Maximum Vehicle Speed	139 (mph)	139 (mph)	139 (mph)
85% Percentitle Speed	24 (mph)	25 (mph)	24 (mph)
Standard Deviation	7 (mph)	7 (mph)	7 (mph)
10 MPH Pace	15-24 (mph)	15-24 (mph)	15-24 (mph)
In Pace Count	11355	12494	23849
Data Recording Limits			
Highest Speed Allowed		40 (m p h)	
Lowest Speed Allowed		15 (mph)	
Minimum Following Time		0 Second(s)	

Survey Description

Survey Location

E 7th St

GPS Coordinates

Survey Dates

Start

Friday, 9/23/2022 9:25 AM

Stop

Wednesday, 2/1/2023 8:49 AM

Posted Speed Limit

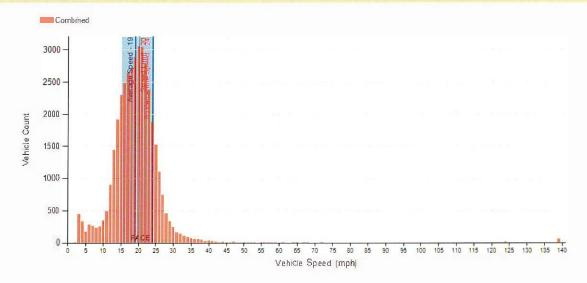
20 (mph)

Traffic Zone

Normal

Count vs Speed - StackedBar Chart

Date Range: 2022-09-23 - 2023-02-01



Survey Description

Survey Location

E 7th St

GPS Coordinates

Survey Dates

Start

Stop

Friday, 9/23/2022 9:25 AM

Wednesday, 2/1/2023 8:49 AM

Posted Speed Limit

Traffic Zone

20 (mph)

Normal

Speed - Volume Matrix

Date Range: 2022-09-23 - 2023-02-01

Direction: Both

Date Span Total 6-10 76-81-86+ 00:00 - 00:59 01:00-01:59 02:00 - 02:59 03:00 - 03:59 04:00 - 04:59 05:00 - 05:59 06:00 - 06:59 07:00 - 07:59 08:00 - 08:59 09.00 - 09;59 10:00 - 10:59 11:00-11:59 12:00 - 12:59 13:00-13.59 14:00 -14:59 15:00 - 15:59 16:00 - 16:59 17:00-17:59 18:00 -18:59 22. 19:00- 19:59 20:00 - 20:59 21:00 - 21:59 22:00 - 22:59 23:00 - 23:59

Survey Description

Survey Location

E 7th St

GPS Coordinates

Survey Dates

Start

Friday, 9/23/2022 9:25 AM

Stop

Wednesday, 2/1/2023 8:49 AM

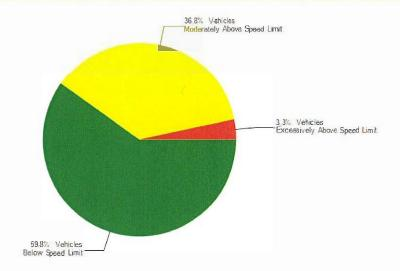
Posted Speed Limit

Traffic Zone

20 (mph) Normal

Speed Pie Chart

Date Range: 2022-09-23 - 2023-02-01



Direction	Closing	Away	Combined
Speed Limit		20 (mph)	
Vehicles Under the Speed Limit Count	10549	12597	23146
Vehicles Under the Speed Limit Percentage	59.91%	59.79%	59.84%
Vehicles Over the Speed Limit Count	7060	8472	15532
Vehicles Over the Speed Limit Percentage	40.09%	40.21%	40.16%
Excessive Speed Threshold		30 (m p h)	
Vehicles Over the Excessive Speed Count	192	1098	1290
Vehicles Over the Excessive Speed Percentage	1.09%	5.21%	3.34%
Average Speed Over Limit	24.39 (mph)	25.42 (mph)	24.95 (mph)

Survey Description

Survey Location

E 7th St

GPS Coordinates

Survey Dates

Start

Friday, 9/23/2022 9:25 AM

Stop

Wednesday, 2/1/2023 8:49 AM

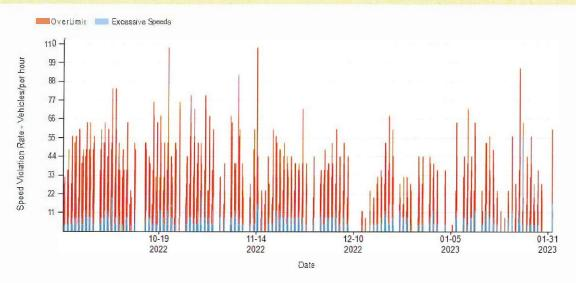
Posted Speed Limit

Traffic Zone

20 (mph) Normal

Violation Rate Chart

Date Range: 2022-09-23 - 2023-02-01



Survey Description

Survey Location

E 7th St

GPS Coordinates

Survey Dates

Start

Stop

Friday, 9/23/2022 9:25 AM

Wednesday, 2/1/2023 8:49 AM

Posted Speed Limit

Traffic Zone

20 (mph)

Normai

Average Speed vs Time - Tabular Date Range: 2022-09-23 - 2023-02-01

Direction	Both									
Time	Monday	Tuesday	Wednesday	Thursday	Friday	Saturday	Sunday	Week Average	Weekday Average	Weekend Average
00:00										
00:15										
00:30										
00:45										
01:00										
01:15										
01:30										
01:45										
02:00										
02:15										
02:30										
02:45										
03:00										
03:15										
03:30										
03:45										
04:00										
04:15										
04:30										
04:45										
05:00										
05:15										
05:30										
05:45										
06:00										
06:15										
06:30										
06:45										
07:00										
7:15										

Time	Monday	Tuesday	Wednesday	Thursday	Friday	Saturday	Sunday	Week Average	Weekday Average	Weekend Average
07:30	19.4		24.6	25.8			10.0	19.9	23.2	10.0
07:45	22.6		20.9	23.0			12.0	19.6	22.2	12.0
08:00	19.4		19.7	20.4			15.2	18.7	19.8	15.2
08:15	17.0	17.5	14.7	21.6		13.3	17.8	17.0	17.7	15.5
08:30	18.9	16.1	18.4	17.0		18.1	21.5	18.3	17.6	19.8
08:45	20.5	19.0	18.1	21.6		16.5	17.8	18.9	19.8	17.1
09:00	20.0	15.1	19.0	15.0		13.1	18.9	16.9	17.3	16.0
09:15	18.9	28.0	16.7	24.1	14.5	20.1	17.7	20.0	20.4	18.9
09:30	17.2	14.8	16.3	20.4	19.0	16.9	19.3	17.7	17.5	18.1
09:45	15.5	21.3	15.8	21.3	18.0	19.4	16.8	18.3	18.4	18.1
10:00	20.1	11.8	17.6	19.3	17.9	19.5	16,6	17.5	17.3	18.1
10:15	21.5	21.0	22.1	18.3	19.0	19.8	18.5	20.0	20.4	19.1
10:30	21.1	22.7	19.7	17.1	17.8	20.4	14.4	19.0	19.7	17.4
10:45	20.7	18.0	14.8	23.0	16.3	18.7	17.0	18.4	18.6	17.9
11:00	21.1	16.8	13.9	17.1	16.8	19.5	18.8	17.7	17.1	19.2
11:15	20.0	18.9	17.2	19.7	15.0	19.8	18.7	18.5	18.2	19.2
11:30	23.3	19.3	17.7	21.9	17.5	18.1	18.1	19.4	19.9	18.1
11:45	17.0	19.7	19.6	18.6	16.7	18.4	18.0	18.3	18.3	18.2
12:00	14.8	19.2	22.7	20.7	16.2	16.1	18.2	18.2	18.7	17.1
12:15	19.7	21.7	20.2	22.5	19.5	18.1	20.3	20.3	20.7	19.2
12:30	17.8	20.3	22.1	19.9	18.5	16.9	17.8	19.1	19.7	17.3
12:45	21.3	18.7	19.6	16.6	19.9	17.1	15.2	18.3	19.2	16.2
13:00	20.6	20.6	19.0	18.6	21.8	18.0	21.7	20.0	20.1	19.8
13:15	24.3	19.7	20.9	17.7	14.4	18.4	16.5	18.8	19.4	17.5
13:30	16.2	22.5	19.7	19.8	9.6	18.5	19.0	17.9	17.6	18.8
13:45	20.7	18.9	18.6	20.2	11.3	17.6	18.1	17.9	17.9	17.8
14:00	14.6	20.8	19.2	18.1	15.8	16.3	21.8	18.1	17.7	19.0
14:15	21.4	20.1	17.4	19.7		16.0	17.9	18.7	19.6	17.0
14:30	18.9	20.2	20.4	18.5		19.0	18.5	19.3	19.5	18.8
14:45	18.6	18.9	18.9	19.1		16.4	19.0	18.5	18.9	17.7
15:00	16.9	17.9	17.9	20.0	14.5	17.1	19.1	17.7	17.5	18.1
15:15	18.4	18.4	16.8	20.0	19.1	16.4	19.5	18.4	18.5	18.0
15:30	18.8	19.5	19.6	18.9	18.4	17.1	19.0	18.8	19.0	18.0
15:45	17.2	17.4	18.1	19.8	16.9	16.6	17.9	17.7	17.9	17.2
16:00	17.0	17.5	18.6	19.7	19.7	15.4	16.6	17.8	18.5	16.0
16:15	17.7	18.6	16.2	18.8	18.0	16.0	16.9	17.4	17.8	16.4
16:30	20.6	18.9	17.5	19.1	17.8	29.2	20.1	20.4	18.8	24.6
16:45	18.6	18.2	18.7	20.3	9.3	19.6	17.3	17.4	17.0	18.5
17:00	19.3	19.3	17.7	21.4	19.0	16.7	15.3	18.4	19.3	16.0
17:15	19.7	18.7	18.9	18.9	18.9	17.0	20.6	19.0	19.0	18.8
17:30	17.9	20.4	19.9	23.8	19.4	8.9	19.6	18.5	20.3	14.3

Time	Monday	Tuesday	Wednesday	Thursday	Friday	Saturday	Sunday	Week Average	Weekday Average	Weekend Average
17:45	17.0	18.4	18.1	18.4	17.9	18.5	18.8	18.1	17.9	18.7
18:00	17.7	18.2	18.6	18.8	18.7	19.3	20.2	18.8	18.4	19.7
18:15	14.7							14.7	14.7	
18:30										
18:45										
19:00										
19:15										
19:30										
19:45										
20:00										
20:15										
20:30										
20:45										
21:00										
21:15										
21:30										
21:45										
22:00										
22:15										
22:30										
22:45										
23:00										
23:15										
23:30										
23:45										

Survey Summary

Survey	/ Des	cript	ion
	, 200	ο, .p.,	

Survey Location

100 blk E 17th Ave

GPS Coordinates

Survey Dates

Start

Stop

Wednesday, 10/19/2022 12:54 PM

Sunday, 1/22/2023 8:35 PM

Posted Speed Limit

20 (mph)

Traffic Zone

Normal

Total Vehicle Count		83751	
Direction	Closing	Away	Combined
Vehicle Count	43892	39859	83751
Speed Limit		20 (mp h)	
Vehicles Under the Speed Limit Count	23716	35916	59632
Vehicles Under the Speed Limit Percentage	54.03%	90.11%	71.2%
Vehicles Over the Speed Limit Count	20176	3943	24119
Vehicles Over the Speed Limit Percentage	45.97%	9.89%	28.8%
Excessive Speed Threshold		30 (mph)	
Vehicles Over the Excessive Speed Count	459	773	1232
Vehicles Over the Excessive Speed Percentage	1.05%	1.94%	1.47%
Average Speed Over Limit	23.45 (mph)	26.85 (mph)	24.0 (mph)
Speed Profile			
Average Vehicle Speed	18.89 (mph)	15.63 (mph)	17.34 (mph)
Minimum Vehicle Speed	2 (mph)	2 (mph)	2 (mph)
Maximum Vehicle Speed	145 (mph)	139(m p h)	145 (mph)
85% Percentitle Speed	24 (mph)	19(mph)	23 (mph)
Standard Deviation	6 (mph)	5 (mph)	6 (mph)
10 MPH Pace	14-23 (mph)	11-20 (m p h)	13-22 (mph)
In Pace Count	29830	30402	54118
Data Recording Limits			
Highest Speed Allowed		90 (mph)	
Lowest Speed Allowed		10 (mph)	
Minimum Following Time		0 Second(s)	

Survey Description

Survey Location

100 bik E 17th Ave

GPS Coordinates

Survey Dates

Start

Stop

Wednesday, 10/19/2022 12:54 PM

Sunday, 1/22/2023 8:35 PM

Posted Speed Limit

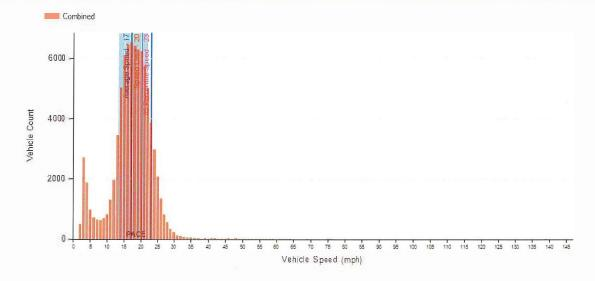
Traffic Zone

20 (mph)

Normal

Count vs Speed - StackedBar Chart

Date Range: 2022-10-19 - 2023-01-22



Survey Description

Survey Location

100 blk E 17th Ave

GPS Coordinates

Survey Dates

Start

Stop

Wednesday, 10/19/2022 12:54 PM

Sunday, 1/22/2023 8:35 PM

Posted Speed Limit

20 (mph)

Traffic Zone

Normal

Speed - Volume Matrix

Date Range: 2022-10-19 - 2023-01-22

Direction: I	Both																	
Date Span	Total	6-10	11- 15	16 - 20	21- 25	26- 30	31- 35	36- 40	41- 45	46- 50	51- 55	56- 60	61- 65	66- 70	71- 75	76- 80	81 <u>-</u> 85	86+
00:00 - 00:59	5385	536	1026	2045	1446	213	23	14	15	30	19	5	1	6	2	4		
01:00-01:59	5455	573	1030	2119	1396	236	39	11	17	13	7	3	6	1	4			
02:00 - 0 2:59	5985	610	1186	2308	1529	257	33	11	19	8	10	2	8			4		
03:00 - 03:59	6585	519	1148	2585	1866	382	38	17	13	5	10	1	1					
04:00 - 04:59	6947	510	1064	2692	2198	399	37	11	14	12	1	2		3				4
05:00 - 05:5 9	6941	498	1273	2734	2041	335	30	17	1	10						1	1	
06:00 - 06:59	6175	384	1493	2632	1441	183	24	8	3	6	1							
07:00 - 07:59	4763	369	1117	1932	1166	147	19	2	6	2	2		1					
0 8 :00 - 08:5 9	3808	421	755	1552	952	111	6	3	1	2	2							3
09.00 - 09.59	2774	458	484	1005	708	102	9	4	3	1								
10:00 - 10:59	1894	402	316	673	430	57	13	2	1									
11:00-11.59	1226	242	179	462	303	30	8	1		1								
12:00 - 12:59	838	315	107	233	151	25	2	1	1	3								
13:00 -13:59	530	249	49	116	9 5	18	1		1	1								
14:00 - 14:59	440	298	26	62	46	5	3											
15:00 - 15:59	367	231	33	64	23	14	1	1										
16:00 - 16:59	565	290	132	118	11	11		1				2						
17:0 0 - 17:59	1080	405	330	264	47	28	4		2									
18:00 - 18:59	1447	333	573	458	67	12	4											
1900-1959	3012	326	10 43	1112	412	78	20	4	3	3	5	4	2					
20: 0 0 - 20:5 9	5461	315	1534	2319	976	235	46	8	2	6	3	3	6	2	2	2		2
21:00 - 21:59	4127	460	1118	1601	736	163	24	7	4	7	3	2						2
2200 - 22:59	4469	519	1142	1717	890	146	16	6	6	9	3	1	3		5	1		5
23:00 - 23:59	5011	564	1141	1887	1147	191	31	15	17	6	10	2						

Survey Description

Survey Location

100 blk E 17th Ave

GPS Coordinates

Survey Dates

Start Stop

Wednesday, 10/19/2022 12:54 PM Sunday, 1/22/2023 8:35 PM

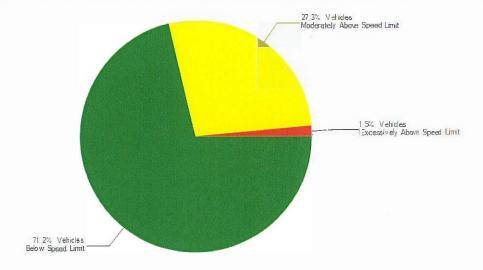
Posted Speed Limit

Traffic Zone

20 (mph) Normal

Speed Pie Chart

Date Range: 2022-10-19 - 2023-01-22



Direction	Closing	Away	Combined
Speed Limit		20 (m p h)	
Vehicles Under the Speed Limit Count	23716	35916	59632
Vehicles Under the Speed Limit Percentage	54.03%	90.11%	71.2%
Vehicles Over the Speed Limit Count	20176	3943	24119
Vehicles Over the Speed Limit Percentage	45.97%	9.89%	28.8%
Excessive Speed Threshold		30 (m ph)	
Vehicles Over the Excessive Speed Count	459	773	1232
Vehicles Over the Excessive Speed Percentage	1.05%	1.94%	1.47%
Average Speed Over Limit	23.45 (mph)	26.85 (mph)	24.0 (mph)

Survey Description

Survey Location

100 blk E 17th Ave

GPS Coordinates

Survey Dates

Start

Stop

Wednesday, 10/19/2022 12:54 PM

Sunday, 1/22/2023 8:35 PM

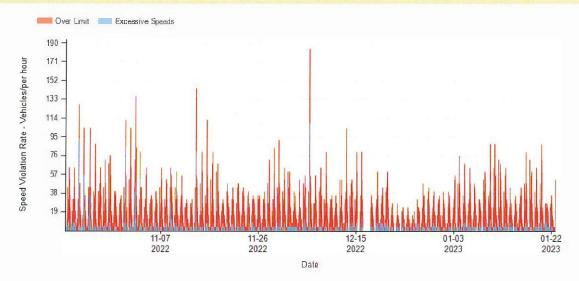
Posted Speed Limit

Traffic Zone

20 (mph) Normal

Violation Rate Chart

Date Range: 2022-10-19 - 2023-01-22



Survey Description

Survey Location

100 blk E 17th Ave

GPS Coordinates

Survey Dates

Start

Stop

Wednesday, 10/19/2022 12:54 PM

Sunday, 1/22/2023 8:35 PM

Posted Speed Limit

20 (mph)

Traffic Zone

Normal

Average Speed vs Time - Tabular

Date Range: 2022-10-19 - 2023-01-22

Time	Monday	Tuesday	Wednesday	Thursday	Friday	Saturday	Sunday	Week Average	Weekday Average	Weekend Average
00:00	16.8	11.0		20.1	19.2	18.8	20.3	17.7	16.8	19.6
00:15	19.1	11.8		16.8	18.8	36.2	17.0	19.9	16.6	26.6
00:30	16.8	8.4		18.9	18.5	34.9	18.6	19.3	15.6	26.8
00:45	18.1	11.3		17.1	16.7	19.4	17.6	16.7	15.8	18.5
01:00	18.5	12.4		16.7	22.1	17.6	19.4	17.8	17.4	18.5
01:15	17.5	14.4		19.1	18.6	15.4	20.3	17.6	17.4	17.9
01:30	17.2	9.0		20.2	17.4	19.0	16.8	16.6	15.9	17.9
01:45	17.6	10.9		16.5	19.1	17.1	19.4	16.7	16.0	18.2
02:00	17.4	10.6		17.8	15.7	16.8	19.2	16.2	15.4	18.0
02:15	19.9	11.3		16.7	18.2	19.0	17.6	17.1	16.5	18.3
02:30	18.6	14.8		19.0	19.5	17.5	19.3	18.1	18.0	18.4
02:45	28.6	13.2		19.8	17.6	19.0	17.2	19.2	19.8	18.1
03:00	20.1	11.7		20.1	15.8	20.8	18.8	17.9	16.9	19.8
03:15	18.7	12.6		19.3	18.8	19.8	19.2	18.0	17.3	19.5
03:30	17.9	17.8		21.8	19.3	18.2	19.1	19.0	19.2	18.6
03:45	19.6	14.0		17.4	19.0	16.7	17.8	17.4	17.5	17.3
04:00	20.5	10.0		19.4	18.5	20.3	17.4	17.7	17.1	18.9
04:15	18.5	14.2		19.2	17.8	19.6	18.5	18.0	17.4	19.1
04:30	18.5	14.0		19.7	19.0	18.1	20.4	18.3	17.8	19.3
04:45	17.5	18.8		20.2	19.0	17.9	18.4	18.6	18.8	18.2
05:00	18.3	19.7		18.3	18.9	17.5	18.8	18.6	18.8	18.1
05:15	19.0	19.0		17.8	18.9	18.8	15.3	18.1	18.7	17.0
05:30	18.2	17.5		16.8	16.6	19.8	16.1	17.5	17.2	17.9
05:45	17.7	13.4		15.9	17.6	18.0	20.1	17.1	16.2	19.0
06:00	18.6	18.2		17.5	17.6	19.5	17.4	18.1	18.0	18.5
06:15	16.3	17.0		15.4	19.5	17.5	16.8	17.1	17.0	17.1
06:30	25.9	16.7		17.1	19.1	16.8	17.8	18.9	19.7	17.3
06:45	18.8	20.6		18.6	19.2	15.9	19.4	18.8	19.3	17.6
07:00	20.4	19.0		18.0	19.1	16.9	15.4	18.1	19.1	16.1
07:15	15.0	18.7		19.5	18.8	18.8	18.5	18.2	18.0	18.6

Time	Monday	Tuesday	Wednesday Thursday	y Friday	Saturday	Sunday	Week Average	Weekday Average	Weekend Average
07:30	16.3	26.8	19.6	18.3	19.2	16.9	19.5	20.3	18.0
07:45	19.3	16.5	18.1	17.8	19.1	18.8	18.3	17.9	19.0
08:00	17.9	17.6	18.6	18.8	17.7	14.3	17.5	18.2	16.0
08:15	19.0	20.2	19.2	49.5	17.6	14.9	23.4	27.0	16.3
08:30	17.5	16.5	20.3	16.9	19.1	16.3	17.8	17.8	17.7
08:45	6.8	16.6	16.3	18.5	17.7	9.3	14.2	14.5	13.5
09:00	4.9	10.6	18.0	19.4	19.0	19.3	15.2	13.2	19.1
09:15	16.1	5.8	19.5	19.8	20.4	17.8	16.6	15.3	19.1
09:30	8.0	7.4	22.5	19.4	18.3	19.5	15.9	14.3	18.9
09:45	8.1	16.8		19.3	18.1	21.0	16.7	14.7	19.6
10:00	8.1	8.9	20.7	21.6	17.0	8.4	14.1	14.8	12.7
10:15	19.3	12.1	18.5	20.7	19.4	11.0	16.8	17.7	15.2
10:30	4.8	18.0	21.0	16.5	22.0	4.9	14.5	15.1	13.4
10:45	6.8			18.7	16.3	11.3	13.2	12.7	13.8
11:00	3.8	4.0	19.0		20.0	19.0	13.2	8.9	19.5
11:15	4.2	26.0		21.8	19.0		17.7	17.3	19.0
11:30	3.6		15.0	16.5	16.5	5.7	11.5	11.7	11.1
11:45	5.9		15.0	16.6	18.0	10.0	13.1	12.5	14.0
12:00	5.5				28.0	18.3	17.3	5.5	23.2
12:15	5.4	23.0	19.0	18.3	15.0		16.1	16.4	15.0
12:30	6.0			19.0		3.5	9.5	12.5	3,5
12:45			15.0	28.0	13.5	3.5	15.0	21.5	8.5
13:00				18.0			18.0	18.0	
13:15					20.0		20.0		20.0
13:30	4.0					4.0	4.0	4.0	4.0
13:45	5.0					3.0	4.0	5.0	3.0
14:00	3.8			17.8			10.8	10.8	
14:15	3.4						3.4	3.4	
14:30	3.0			21.0			12.0	12.0	
14:45	3.3	14.0				3.5	6.9	8.7	3.5
15:00	3.5		16.0			3.0	7.5	9.8	3.0
15:15	3.0		31.0				17.0	17.0	
15:30	16.0	15.0	16.0 16.0	15.0	16.0	20.5	16.4	15.6	18.3
15:45	16.0	13.0	14.0 22.0	21.0		9.5	15.9	17.2	9.5
16:00	3.0		15.0			17.0	11.7	9.0	17.0
16:15	20.0	15.0	17.0 33.0	10.5	17.0	17.0	18.5	19.1	17.0
16:30	13.0	3.0	4.5 7.0	3.0	3.0	8.8	6.0	6.1	5.9
16:45	19.5	15.0	14.0 15.0		13.0	16.0	15.4	15.9	14.5
17:00	15.0	16.4	16.6 12.2	14.5	17.5	15.4	15.4	14.9	16.5
17:15	15.7	17.5	18.0 17.8	18.5		16.7	17.3	17.5	16.7
17:30	11.4	14.9	16.7 13.6	15.0	14.0	11.8	13.9	14.3	12.9

Time	Monday	Tuesday	Wednesday	Thursday	Friday	Saturday	Sunday	Week Average	Weekday Average	Weekend Average
17:45	13.5	14.3	15.9	19.8	14.0		14.3	15.3	15.5	14.3
18:00	11.5	15.0	13.0	15.3	14.0	8.0	11.0	12.5	13.8	9.5
18:15	14.4	14.3	13.8	13.8	20.0	17.0	14.8	15.4	15.2	15.9
18:30	13.9	13.9	16.5	15.7	14.7	17.8	16.8	15.6	14.9	17.3
18:45	15.0	15.0	16.0	16.2	13.8	20.5	14.4	15.8	15.2	17.5
19:00	13.5	18.3	20.5	16.0	12.8	14.8	15.6	15.9	16.2	15.2
19:15	15.9	17.9	16.3	18.9	15.0	22.3	17.9	17.7	16.8	20.1
19:30	18.5	18.1	18.0	17.7	13.8	18.0	16.0	17.1	17.2	17.0
19:45	15.7	18.0	18.6	18.0	17.4	14.8	16.7	17.0	17.5	15.7
20:00	16.8	18.6	24.7	16.5	17.0	16.5	16.7	18.1	18.7	16.6
20:15	15.5	16.6	14.8	18.0	17.3	15.2	18.7	16.6	16.4	16.9
20:30	15.8	20.3	19.3	20.2	17.8	19.4	15.3	18.3	18.7	17.3
20:45	12.2	19.4	19.3	15.3	17.4	17.4	15.5	16.7	16.7	16.5
21:00	9.6	18.1	16.6	18.5	15.0	15.6	15.7	15.6	15.5	15.6
21:15	6.2	17.7	15.5	19.6	16.3	17.4	15.3	15.4	15.1	16.3
21:30	13.3	21.6	19.2	18.0	17.2	17.1	20.1	18.1	17.8	18.6
21:45	8.4	17.9	17.9	13.9	17.9	18.4	24.6	17.0	15.2	21.5
22:00	7.9	18.0	13.9	18.8	18.3	14.3	17.6	15.5	15.4	16.0
22:15	8.7	18.6	16.8	13.6	18.9	16.5	15.7	15.5	15.3	16.1
22:30	8.5	19.7	17.8	17.0	15.2	16.1	18.0	16.0	15.6	17.1
22:45	12.4	17.5	16.5	20.2	15.7	19.5	19.3	17.3	16.5	19.4
23:00	10.7	17.1	20.5	16.3	16.5	28.1	17.5	18.1	16.2	22.8
23:15	14.1	15.0	14.8	18.0	18.2	26.1	18.2	17.8	16.0	22.1
23:30	8.7	18.3	21.7	14.9	18.3	18.1	18.2	16.9	16.4	18.1
23:45	1.2	1.4	1.2	1.3	1.4	1.3	1.4	1.3	1.3	1.3

Total#			December	November	October		September	August	July	June	1	May	April	March	February	January	1		Year
			ber	ber	3		ber						T.		2			2023	
21	Tickets	Traffic												2000		21		Tickets	Traffic
39	Warnings	Written			10.00	Selection of the select								-0.0		39		Warnings	Written
3	Tickets	Ordinance													2	–		Tickets	Ordinance
3	Reports	Crash	5 8							T. Carrier and C. Car						3		Reports	Crash
9	Arrest	Domestic												N.		9		ଧା	Domestic
1	Complaint	Juvenile														Ţ		Health	Mental
0	Arrest	Felony								13000									Felony
	Arrest	Misdemeanor																Arrest	Misdemeanor
0 1	Arrest	DUI														0 1		Arrest	וחם

		PRE	DATE	OIL CHAN	2021 For	TOTAL	0	MILEAGE OII %	DATE	OIL%	MILEAGE	DATE	Unit #1	2023
			SERVICE	OIL CHANGES & OTHER REPAIR	2021 Ford Explorer	528	///0	18044	31-Jan	98%	17516	30-Dec	JAN	ω
				R REPAIR		0	No. of the last of	18044		77%	18044	31-Jan	FEB	
					Purchased	0							MAR	
					Purchased on 08/30/2021	0				Sec. 19			APR	
				1FM									MAY	
				1FM5K8AB9MGA06628		0							NUL	
				A06628		0				8 70			JULY	
			VENDOR			0							AUG	
						0							SEP	
					YEAR TOTAL	0							ОСТ	
					TAL	0							NOV	
			\$		(P	0							DEC	
					528									

	2023		Date
		22-Dec	
		17502	MILEAGE
5000 5000	500	225(Estimate NEXT OIL CHANGE DUE x 5,000

				DATE	2020 Ford Explorer	TOTAL		0IL%	MILEAGE	DATE	0IL %	MILEAGE	DATE	2023 Unit # 2
				OIL CHANGES & OTHER REPAIR DATE SERVICE	Explorer	1613		40%	31141	31-Jan	98%	29528	30-Dec	JAN
				REPAIR		0			31141		40%	31141	31-Jan	FEB
					Purchased	0								MAR
					Purchased on 06/02/2020	0								APR
						0				50				MAY
					1FM5K8AB3LGB84226	0								NOL
					84226	0								JULY
				VENDOR		0								AUG
						0	No. of the last of							SEP
					YEAR TOTAL	0								ост
					Τ.	0								NOV
		学研究		₹	1613	0								DEC

							Oil change		
					2023	2022		Da	
						1-Dec		Date N	
						29042		MILEAGE	
						(1)		NEXT OIL CHANGE DUE x 5,000	Estimate
5000	5000	5000	5000	5000	5000	34042		000	nate

		-	DATE	2021 Ford Explorer	TOTAL	0IL%	MILEAGE	DATE	OIL%	MILEAGE	DATE	2023 Unit #3
			DATE SERVICE	Explorer	348	83%	12148	31-Jan	92%	11800	30-Dec	JAN
			R REPAIR		0		12148			12148		FEB
				Purchased	0			100000000000000000000000000000000000000				MAR
				Purchased on 01/03/2022					97			APR
				2022 1FM5	0							MAY
				1FM5K8AW9MNA18499	0							NOL
				A18499	0							JULY
			VENDOR		0							AUG
					0			Company of the Company				SEP
				YEAR TOTAL	0							ост
)TAL	0							NOV
			\$	34.8	0			openation and expension				DEC

TOTAL

0

	D	Date N	MILEAGE	NEXT OIL CHANGE DUE x 5,000
Oil change				
	2022	1-Dec	11550	16550
	2023			5000
				5000
				5000
				5000
				5000
				5000

Estimate

<u> </u>	S eath	inosa I			18-Jan	OIL CHANG	2018 Ford Explorer	TOTAL	OIL %	MILEAGE	DATE	OIF /o	OII O	DATE	4	2023
					18-Jan Battery / Under Warranty	OIL CHANGES & OTHER REPAIR DATE SERVICE	Explorer	1014	65%	68800	31-Jan	0/TO	0//00	30-Dec	JAN	
					nder Warra	REPAIR		0		68800		05/0	00000	31-Jan	FEB	
					nty		Purchased	0							MAR	
							Purchased on 02/14/2018	0							APR	
								0							MAY	
							1FM5K8AR1JGA85009								JUN	ę.
							\85009	0							JULY	
					G&L AUTO	VENDOR		0				_			AUG	
					0			0							SEP	
							YEAR TOTAL	0							ОСТ	
							ΓAL	0							NOV	
						₩.	1014	0							DEC	

				2023	2022 1-Dec 66761	Oil change	Date MILEAGE NEXT OIL CHANGE I	
5000	5000	5000	5000	5000	71761		NEXT OIL CHANGE DUE x 5,000	Estimate

			OIL CHAN DATE	2020 Ford Explorer	TOTAL		OIL%	MILEAGE	DATE	OIL%	MILEAGE	DATE	Unit #5	2023
			OIL CHANGES & OTHER REPAIR DATE SERVICE	Explorer	1307		29%	46434	31-Jan	61%	45127	30-Dec	JAN	w
			REPAIR		0			46434		29%	46434	31-Jan	FEB	
				Purchased	0	ALL SAME							MAR	
				Purchased on 06/02/2020	0				0				APR	
				2020									MAY	
			H.	1 EM5K8	0								NUL	9
			6 6 7	1EM5K8VB1 GB8V335	0								JULY	
			VENDOR	ñ	0					8			AUG	
					0								SEP	3
				YEAR TOTAL	0								ост	
				TAL	0								NOV	
			₩.	1307	0								DEC	

TOTAL

0

	D	Date N	MILEAGE	NEXT OIL CHANGE DUE x 5,000
Oil change				
	2022	2-Dec	43670	48670
	2023			5000
				5000
				5000
				5000
				5000
				5000

Estimate



463144th Street; Moline, IL 61265|309-797-1231 | <u>www.absqc.com</u> **January 25, 2023**

Proposal For:

Village of Coal Valley

DELL POWEREDGE T440

Base Package Includes:

Intel® Xeon® Silver 4210R 2.4G, 10C/20T, 9.6GT/s, 13.75M Cache, Turbo, HT (100W) DDR4-2400

64GB (2x32GB) RDIMM, 3200MT/s, ECC Dual Rank Memory

Tower Chassis with Dual, Hot-plug, Redundant Power Supply (1+1), 7SOW

PERC H750 RAID Controller with 8GB Cache, Adapter, Full Height

Raid Level 10 - Mirroring & Stripping

(4) 1.2TB 10K RPM SAS 12Gbps 512n 2.Sin Hot-plug Hard Drive (s)

Microsoft Windows Server 2022 Standard - License - 16 cores - 10 user CAL

DVD ROM, SATA, Internal

Broadcom 5720 Dual Port 1Gb LOM

Trusted Platform Module 2.0 V3

UEFI BIOS Boot Mode with GPT Partition

Keyboard and Optical Mouse

5 Years ProSupport with Next Business Day Onsite Service

Total Network Installation (See "project scope")

Base Package Pricing:

\$ 13,388.00

SERVER BATTERY BACKUP:

APC Smart-UPS SMC1500 - UPS

\$ 543.00

PROJECT SCOPE:

Advanced Business Systems will setup your new Windows 2019/22 HOST SERVER. We will configure the newest firmware updates, load operating system, and configure Raid 10 drives. ABS will then update existing server for DFRS replication services, and load Hyper-V services, as well as setup (2) Virtual Servers (Active Directory server and a Data/Application virtual server).

PROJECT SCOPE CONT.

We will then download all updates on new HOST and Virtual servers and join virtual servers to existing the domain. After that we will promote new virtual ADSERVER to domain controller, transfer FSMO roles, copy all existing data to new server, configure security (per customer requirements), create shares, setup appointment with LOCIS' support, and move LOCIS' software (with assistance from Locis). All workstations be setup to access data and software from the new application server as well.

Next, ABS will transfer AVG CloudCare license to new virtual Application server, setup printing, map drives and assist with all existing customer application setup and functionality. ABS will then transfer backup software to new HOST and virtual servers. Your new NAS device will setup to host all offsite critical data backup and Image backups. Finally, ABS will configure new UPS for communication with HOST.

This is an all-inclusive install. With a one-week follow-up period for any issues that arise, at no charge, after Penny gives the word that the install is complete, and everything is functioning.

Microsoft Hyper-V Technology Advantages

- Get the most use of existing hardware and assign resources to maximize performance
- Save money on licensing by using two virtual server Operating systems that come available with Microsoft server Operating system standard, without any additional licensing cost
- Ability to easily move complete servers to different hardware
- Simple full backups of complete servers locally by backing up a single virtual hard disk file and configuration folder.
- Virtualization is now industry standard for small to medium business networks.
- Server restarts take seconds to 1 minute versus 5-10 minutes for physical based servers
- Flexibility. Restores, disaster recovery, upgrades, everything is faster, easier, and simpler with Hyper-V virtual Machines.



Incorporated 1876

"A Progressive Community
with a proud past"

Village of Coal Valley

P.O. Box 105 Coal Valley, Illinois 61240 Phone 309-799-3604. Fax 309-799-3651 www.coalvalleyil.org Michael Bartels Village President

Village of Coal Valley Financial Report January 2023

General Fund:

Total general fund revenue for the 1 month ending January 31, 2023 was \$170,087.92 and expenditures were \$141,088.71 (includes interfund operating transfers). Revenues for the month of January were \$170,087.92 and expenses for the month of January were \$141,088.71 (includes interfund operating transfers).

Administrative Department expenditures fiscal year-to-date are \$18,146.38 Expenditures were \$18,146.38 for the month of January. Wages & benefits totaled \$7,002.95, dues \$275.50, postage \$452.58, telephone \$256.46, maintenance service equipment & building \$8,720.18, utilities \$918.86 & office/operating supplies \$519.85.

Police Department expendituses fiscal year-to-date are \$77,304.93. Expenditures were \$77,304.93 for the month of January. Wages & benefits totaled \$60,220.24, uniform allowance \$4,799.92, maintenance service building, equipment & vehicle \$8,294.38, training \$500.00, telephone \$443.80, dues \$89.99, radio communications \$1,730.00, utilities \$24.00, travel expenses \$18.34, fuel \$1,168.68 & office/operating supplies \$15.58.

Street Department expenditures fiscal year-to-date are \$25,364.18. Expenditures were \$25,364.18 for the month of January. Wages & benefits totaled \$11,719.36, maintenance building, street & vehicle \$9,379.96, publishing \$23.76, utilities \$2,641.40, fuel \$910.67 & operating supplies \$689.03.

Park Department expenditures fiscal year-to-date are \$6,295.96. Expenditures were \$6,295.96 for the month of January. Wages and benefits totaled \$3,687.96, utilities \$146.00 & operating supplies \$2,462.00.

Economic Development Department expenditures fiscal year-to-date are \$974.31. Expenditures were \$974.31 for the month of January. Wages and benefits totaled \$974.31.

MFT Fund:

Total MFT fund revenue for the 1 month ended January 31, 2023 was \$15,408.01 and expenditures were \$0.00.

Motor Fuel Tax revenues for the month of January are \$15,408.01. Expenditures were \$0.00 for the month of January.

TIFFund:

Total TIF revenue for the 1 month ended January 31, 2023 was \$1,797.14 and expenditures were \$4,988.60.

Tax Increment Financing revenues for the month of January are \$1,797.14. Expenditures were \$4,988.60 for the month of January. Wages and benefits \$4,988.60.

Water Frad:

Total water fund revenue for the 1 month ended January 31, 2023 was \$152,595.54 and expenditures were \$178,666.29 (includes interfund operating transfers).

Water Department revenues for the month of January are \$152,595.54. Expenditures were \$178,666.29 for the month of January. Wages and benefits \$19,178.52, telephone \$169.01, postage \$1,714.92, maintenance supplies equipment \$6,345.10, capital projects \$23,341.00, sewer service \$122,859. 47, utilities \$3,616.00, office/operating supplies \$846.50, fuel \$540.82 & misc. \$54.95.



Incorporated 1876
"A Progressive Community with a proud past"

Village of Coal Valley 900 1* Street P.O. Box 105

Coal Valley, Illinois 61240 Phone 309-799-3604 Fax 309-799-3651 www.coalvalleyil.org Michael Bartels Village President

Summary Cash Balances

Beginning Balance January 1, 2023	\$5,979,643.34
General Fund	\$2,472,958.01
Motor Fuel Tax	\$425,395.52
TIF	\$863,797.27
Capital Equipment	\$2,554.19
Capital Improvement	\$15,406.20
Controlled Substance	\$4 52.22
DUI	\$14,381.09
Yard Waste Stickers	\$9, 138.59
Water Fund	\$1,179,480.41
W & S	\$1,023,054.09
Asset Forfeiture	\$4 ,56 7 .25
Veterans Memorial Parkway	\$3,012.00
Library Municipal Center	\$17,968.16
Ending Balance January 31, 2023	\$6,032,165. 00

Page 1

INVOICE/LINE 1099 8K DUE DATE INV DT TY ST REFERENCE OPEN AMT INV AMT CHECK NO AMT PAID MANUAL 2226 3E-DAVENPORT 7536703-00 220.00 220.00 MAINTENANCE SUPPLIES EQUIPMENT 51-00-612 VENDOR TOTAL 220.00 220.00 1010 ADVANCED BUSINESS SYSTEMS. INC INV305941 1 1 2/16/2023 2/16/2023 I S CLOUD BACK-UP 49.50 49.50 01-11-512 MAINT. SERVICE-EQUIPMENT 1 2/16/2023 2/16/2023 I S CLOUD BACK-UP 49.50 49.50 01-21-512 MAINT. SERVICE-EQUIPMENT INV305942 1 1 2/16/2023 2/16/2023 I S WKLY MAINT. FEE 82.50 82.50 01-11-512 MAINT. SERVICE-EQUIPMENT 2 1 2/16/2023 2/16/2023 I S WKLY MAINT. FEE 82.50 82.50 01-21-512 MAINT. SERVICE-EQUIPMENT _____ VENDOR TOTAL 264.00 264.00 1066 ARNOLD MOTOR SUPPLY AUTO VALUE 1 1 2/16/2023 2/16/2023 I S WATER TRUCK BATTERY 50NV237702 **155.75 155.75** MAINT SUPP VEHICLE 51-00-613 VENDOR TOTAL **1**55.75 **1**55.75 1090 B & B HARDWARE, INC. 171191 1 1 2/16/2023 2/16/2023 I S SPRAY PAINT FOR 2012 F-450 9.49 9.49 01-41-652 OPERATING SUPPLIES VENDOR TOTAL 9,49 9.49 1139 BI-STATE REGIONAL COMMISSION 0011003 1 1 2/16/2023 2/16/2023 I S VILLAGE SHARE OF MUNICES 568.71 568.71 7/1/2022 TO 12/31/2022 OTHER PROFESSIONAL SERVICES 01-61-548 VENDOR TOTAL 568.71 568.71

Fri Feb 10, 20	23 9:19	AM
2/16/2023	THRU	2/16/2023

INVOICE/LI	NE 	109	9 BK	(DUE DATE	INV DT TY S	ST REFERENCE Chi	ECK NO	INV AMT AMT PAID	OPEN AMT Manuai
HAMERLINCK				BANK & TRUS 2/16/2023		5 2022 FORD SPREADER BACK UP CAMERA		262 .39	262.39
MULLEN FEB	2023	1	1	2/16/2023	2/16/2023 I S	NEWSPR SUBSCPTN JAM	01-41-613 2023 01-11-652	M/SUPPLIES - VEHICL 12.99 OPERATING SUPPLIES	12.99
		2				LYSOL AND BANDAIDS MO. ZOOM CHRG	01-11-652	20.02 OPERATING SUPPLIES 14.99	20.02 14.99
		4			2/16/2023 I S		01-11-652 01-11-552	OPERATING SUPPLIES 263.61 TELEPHONE	263.61
		5 6			2/16/2023 I S 2/16/2023 I S		01-21-552	227.61 TELEPHONE 93.77	227.61 93.77
		7	1	2/16/2023	2/16/2023 I S	NEWSPR SUBSCPTN FEB	51-00-552 2023 01-11-652	TELEPHONE 19.99 OPERATING SUPPLIES	19.99
VENDOR	TOTAL							915 .37	915.37
4 APCD4 777	1335	CINTAS			2/46/2022 T.6	NATC		70.04	72.04
145601737 210344716		1			2/16/2023 I S 2/16/2023 I S	MAIS AED MAINT, AGRMNT	01-41-652	72.84 OPERATING SUPPLIES 126.00	72.84
VENDOR	TOTAL						01-11-512	MAINT. SERVICE-EQUIF 198.84	
VENDOR	TOTAL							130.04	130.04
112926	1199	COMPASS 1		NERALS AMERI 2/16/2023		50.37 TON SALT	01-41-616	5153.86 MAINTENANCE SUPPLIES	5153.86 -SNOW REMO
VENDOR	TOTAL							5153.86	5153.86
	1226	CUMMINS	SAL	LES AND SERV	TCE				
-65778		1	1	2/16/2023	2/16/2023 I S	WELL4 SERV AGRMNT A COOLANT	ND	1210.79	1210.79
							51-00-612	MAINTENANCE SUPPLIES	EQUIPMENT

INVOICE/LINE	1099	BK	DUE DATE	INV DT	TY S	T REFERENCE	CHECK NO		INV AMT AMT PAID	OPEN AMT Manual
1226 1 9- 65779	CUMMINS 1		.ES AND SER 2/16/2023		3 T S	WELL4 GENERATOR	SERV ACRMNT		562.87	562.87
19-65780	1		2/16/2023	·		RIDGES GENERATOR	51-00-612	MAINTENANCI		
19-65781	1		•			RIDGES GENERATOR	51-00-612	MAINTENANCI		
1 9- 65835	1		•	• •		WELL4 GENERATOR	51-00-612	MAINTENANCI		
19-65931							51-00-612	MAINTENANCI	SUPPLIES	EQUIPMENT
1 3- 00 3 0T	1	Ţ	2/10/2023	2/10/2023	1.2	V HALL GENERATOR	01-11-512	MAINT. SER	550.66 /ICE-EQUIP	550.66 MENT
VENDOR TOTAL									3083.22	3083.22
1789	EAST MOL	TNF	CI ASS							
M-16633				2/16/2023	IS	INSTALL CLOSURE	TO SERVER ROOM 01-21-511	MAINT. SER	291.25 /ICE-BUILDI	29 1.25 ING
VENDOR TOTAL								·	2 91 , 25	2 9 1, 25
	AT&T MOE			7/16/7022	T C	DAI DEDT CELL DI	11		222 20	171 10
1252023						POL DEPT CELL BI	01-21-552	TELEPHONE	223 .38	223.38
	2	1 4	2/16/2023	2/16/2023	13	PUBWKS CELL BILL	51-00-552	TELEPHONE	42.18	42 .18
VENDOR TOTAL							•		265. 56	265. 56
1346 2072023			MUNICATIONS 2/16/2023		ΤÇ	TNTERNET			25.00	25.00
2072025							01-11-552	TELEPHONE		
		01-21-552	TELEPHONE	25.00	25.00					
				2/16/2023			01-41-552	TELEPHONE	75.00	75.00
				2/16/2023			01-52-552	TELEPHONE	75.00	75.00
	5	1 2	2/16/2023	2/16/2023	IS	INTERNET	01-52-552	TELEPHONE	75.00	75.00

Fri Feb 10, :	2023	9:19	AM
2/16/2023	TH	ΙRU	2/16/2023

INVOICE/LINE	1099 BK DUE DATE INV DT TY ST REFERENCE CHECK NO	INV AMT OPEN AMT AMT PAID MANUAL
1371 506062-000 506117-000 VENDOR TOTAL	GREENWOOD CLEANING SUPPLIES 1 1 2/16/2023 2/16/2023 I S RENT FLOOR MACHINE AND PRODUCTS FOR PW GARACE FLOOR 01-41-612 1 1 2/16/2023 2/16/2023 I S PW GARAGE FLOOR MATERIALS 01-41-612	156.19 156.19 MAINTENANCE SUPPLIES EQUIPMENT 82.38 82.38 MAINTENANCE SUPPLIES EQUIPMENT 238.57 238.57
1207 20211108 VENDOR TOTAL	H. COOPMAN TRUCKING & EXCAVATI 1 1 2/16/2023 2/16/2023 I S DIRT FOR YARD REPAIRS 51-00-652	75.00 75.00 OPERATING SUPPLIES75.00 75.00
1558 009574 VENDOR TOTAL	LAKEWOOD ELECTRIC & GENERATOR 1 1 2/16/2023 2/16/2023 I S WELL4 TRANSDUCER REPRS 51-00-615	379.48 379.48 MAINT SUPP UTILITY SYS
2568	MENARD CONSULTING, INC. 1 1 2/16/2023 2/16/2023 I S GASB 75 FY 2022 ALTERNATIVE MEASUREMNT METHOD 01-11-548	1800.00 1800.00 OTHER PROFESSIONAL SERVICES
VENDOR TOTAL 1606 31079 31164	MENARDS. 1 1 2/16/2023 2/16/2023 I S ELECTRICAL TAPE 01-41-652 2 1 2/16/2023 2/16/2023 I S LITE BULBS VLG HALL 01-11-652 1 1 2/16/2023 2/16/2023 I S GLASS CLEANER, SLING AND	24.72 24.72 OPERATING SUPPLIES 42.81 42.81 OPERATING SUPPLIES 34.20 34.20

INVOICE/LINE	1099) BK	DUE DATE		HECK NO	INV AMT AMT PAID	OPEN AMT MANUAL
01/31/2023	7 MID-AME 1	1 1 RIC 1	2/16/2023 2/16/2023 AN ENERGY C 2/16/2023	GREASE 2/16/2023 I S PLOW STICKERS 2/16/2023 I S 2 JUGS OF WATER 2/16/2023 I S TAPE, MOP, BROOM CO. 2/16/2023 I S VHALL UTIITIES	01-41-652 01-41-652 51-00-652 01-41-652	OPERATING SUPPLIES 1.84 OPERATING SUPPLIES 19.98 OPERATING SUPPLIES 80.93 OPERATING SUPPLIES 204.48	1.84 19.98 80.93 204.48
01312023 JAN 31, 2023	1			2/16/2023 I S VHALL GENERATOR U	01-11-571	50.93 UTILITIES 28.57 UTILITIES	50. 93 28.57
VENDOR TOTAL						909.77	909.77
171: 2977940 2977941 2977943	1 PER MAR 1 1	1	2/16/2023	2/16/2023 I S WELL 2 SEC. MONITO 2/16/2023 I S WELL 3 SEC. MONITO 2/16/2023 I S VHALL SEC. MONITO	51-00-557 DRING 51-00-557	179.58 COMMUNICATIONS 179.58 COMMUNICATIONS 239.55 MAINT. SERVICE-EQUIP	179.58 179.58 239.55 MENT
VENDOR TOTAL						598.71	598.71
1776 30185392	G QUILL CO 1 2	1	2/16/2023	2/16/2023 I S LABEL MAKER LABELS 2/16/2023 I S LABEL MAKER LABELS	01-11-651	8.63 OFFICE SUPPLIES 8.63 OFFICE SUPPLIES	8.63 8.63
3 0 197655 30212641	1 1 2	1	2/16/2023	2/16/2023 I S CERTIFICATE PAPER 2/16/2023 I S ENVELOPES, FOLDERS 2/16/2023 I S ENVELOPES, FOLDERS	01-11-651 5, NOTE PADS 01-11-651	OFFICE SUPPLIES 6.88 OFFICE SUPPLIES 91.63 OFFICE SUPPLIES 447.58 OFFICE SUPPLIES	6.88 91.63 447.58

INVOICE/LIN	E	109	99 BK	DUE DATE	INV DT TY ST REFERENCE	CHECK NO	INV AMT AMT PAID	OPEN AMT Manual
30445674	1776	QUILL 1	1		2/16/2023 I S FILE FOLDERS	01-11-651	31.72 OFFICE SUPPLIES	31. 72
		2			2/16/2023 I S FILE FOLDERS 2/16/2023 I S BLACK TONER	01-21-651	31.72 OFFICE SUPPLIES 173.05	
		4			2/16/2023 I S OFFICE SUPPL	01-11-651 .IES	OFFICE SUPPLIES 13.06	173.05 13.06
						01-11-651	OFFICE SUPPLIES	
VENDOR (TOTAL						812. 90	812.90
5 8 372 0	1857	SEXTON 1			2/16/2023 I S SQD4 TUNE UP		348.44	348.44
					SPARK PLUG,	01-21-512	MAINT. SERVICE-EQU	IPMENT
VENDOR 1	TOTAL.						348.44	348.44
01282023	1975	UNITED 1		CEL SERVICE: 2/16/2023	S 2/16/2023 I S EPA SAMPLES	51-00-551	14.74 Postage	14. 74
VENDOR T	OTAL						14.74	14.74
6990577	2020	WEX 1	1	2/16/2022	2/16/2023 I S FUEL		1317. 39	1317. 39
.v. J.J.V.J. [2			2/16/2023 I S FUEL	01-21-655	AUTOMOTIVE FUEL/OIL 987.69	
		3			2/16/2023 I S FUEL	01-41-655 51-00-655	AUTOMOTIVE FUEL/OIL 461.14 AUTOMOTIVE FUEL/OIL	461.14
VENDOR T	OTAL.						2766.22	2766. 22

Fri Feb 10, 2023 9:19 AM 2/16/2023 THRU 2/16/2023

ACCOUNTS PAYABLE ACCOUNT LEDGER

Page

INVOICE/LINE

1099 BK DUE DATE

INV DT TY ST REFERENCE

CHECK NO

INV AMT AMT PAID OPEN AMT Manual

** REPORT TOTAL **

19549.36

19549.36